
Learning Games

Sound Pairs Cards (2-3 players)

How to play:

- Print 3 sets of the Sound Pairs Cards.
- Shuffle and place face down on table/ground in 4 rows.
- Players take turns to turn over 2 cards of their choice.
- If the Sound Card matches the Name Card they keep both cards and have another go.
- If the two cards do not match they turn them face down.
- Players take turns to turn over 2 cards and try to match them.
- The winner is the player with the most cards when all the cards have been matched.









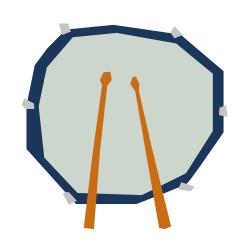


Sound Pairs Cards



Sound Pairs Cards









Sound Pairs Cards



Sound Pairs Cards



Sound Pairs Cards



Guitar



Drum



Violin



Sound Pairs Cards




Sound Pairs Cards



Sound Pairs Cards









Sound Pairs Cards



Sound Pairs Cards





Flute



Cello



Triangle






Sound Pairs Cards



Sound Pairs Cards









Sound Pairs Cards



Sound Pairs Cards



Sound Pairs Cards



Piano



Oboe



Trumpet



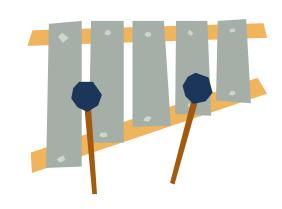


Sound Pairs Cards



Sound Pairs Cards









Sound Pairs Cards



Sound Pairs Cards



Sound Pairs Cards



Trombone



Xylophone



Harp